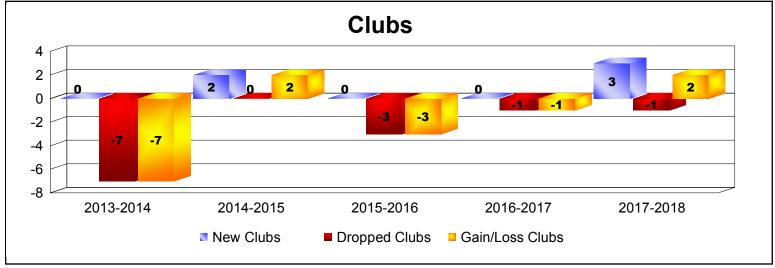
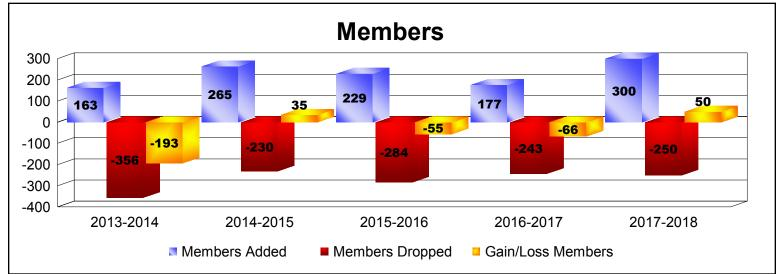
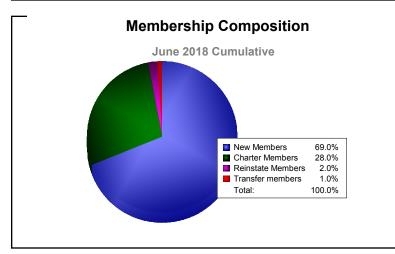
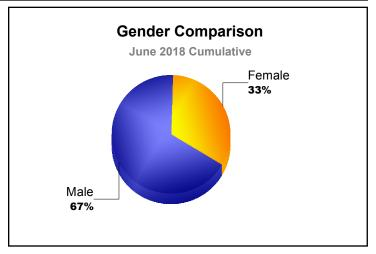
District LB 3 As of June 2018 Cumulative

Year	New Clubs	Dropped Clubs	Gain/ Loss Clubs	New Members	Charter Members	Reinstate Members	Transfer Members	Total Member Added	Total Members Dropped	Gain/ Loss Members
2013-2014	0	-7	-7	135	2	21	5	163	-356	-193
2014-2015	2	0	2	175	73	10	7	265	-230	35
2015-2016	0	-3	-3	203	8	15	3	229	-284	-55
2016-2017	0	-1	-1	171	0	6	0	177	-243	-66
2017-2018	3	-1	2	207	84	6	3	300	-250	50
Average	1	-2	-1	178	33	12	4	227	-273	-46









MBR0065 Page 1 of 1 8/27/2018 9:21:51AM